User Guide

04. Valuation and Assessment-MA-6-Collect Fees for Miscellaneous Service and Items-Trade License and Tax Ver 2.0.0

For

Supply, delivery, installation, Commissioning, Training and Maintenance of Enterprise Resource Planning System (DMMC-ERP)

For

DEHIWALA MOUNT-LAVINIA MUNICIPAL COUNCIL

By

EMETSOFT (PVT) LTD

1. REVISION HISTORY

Date	Version	Description	Author
	0.0.1 Initi 0.1.1 Modif	ial version fications to the report	EMETSOFT IMP Team EMETSOFT IMP Team
28-04-2022	1.0.0 Final Release 2 0 0 Enhancements for the manual		Project Manager

2. TABLE OF CONTENTS

Page No.

1.	Revision History	. 2
	•	
2.	TABLE OF CONTENTS	. 2
3.	THE PROCESS	. 4
-		
4.	PREPARATION OF TRADE LICENSE AND TAX	. 5



ENTERPRISE RESOURCE PLANNING (ERP)

Dehiwala Mount Lavinia Municipal Council

Welcome to the Easiest, Fastest, most Secure, FIRST & the ONLY ERP for the LGA sector

TRADE LICENSE AND TAX

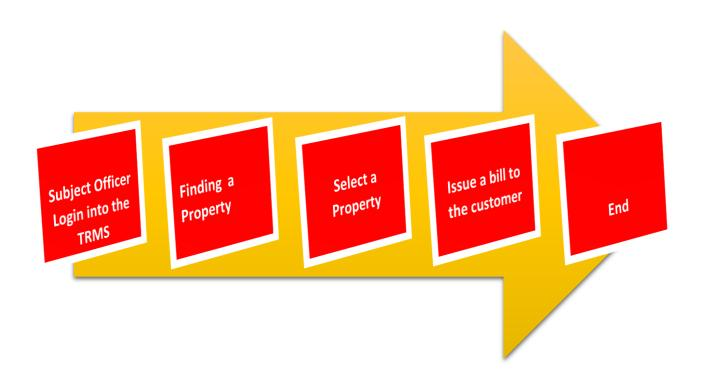


Departmental Bill Payments (other Revenue)

Bills for Shop Rental, Gully Bowser, Bookings, other services

READ MORE

3. THE PROCESS



4. PREPARATION OF TRADE LICENSE AND TAX

STEP: 01 Click On this Icon in ERP Page



Bills for Shop Rental, Gully Bowser, Bookings, other services

READ MORE

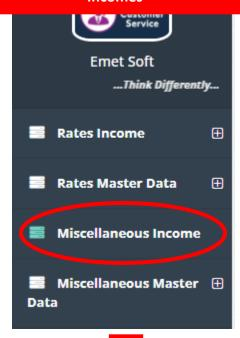


STEP: 02 Login using your user name and password to the system

Log In to your account	
sahan_Emet	
Advanced Options	Log In

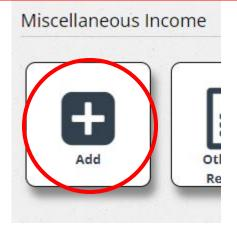


STEP: 03 Then click on Miscellaneou Incomes





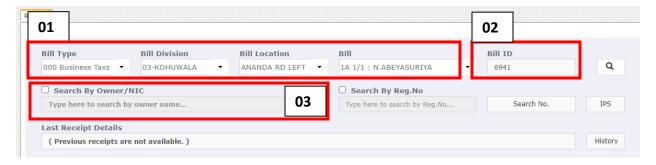
STEP: 04 Then click on Add



When a customer comes to get a service, first you need to find the property you want to pay for.



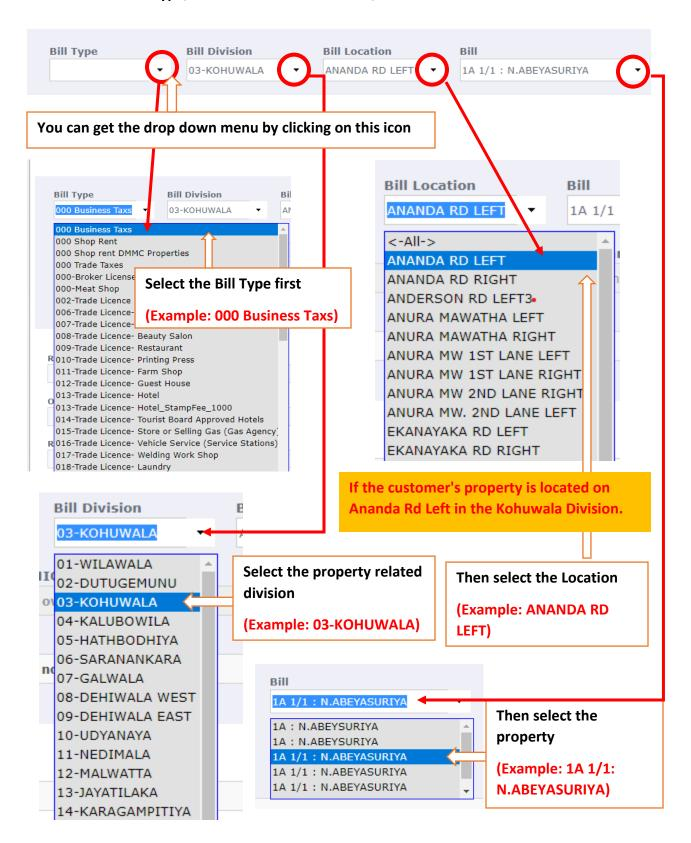
STEP: STEP: 05 finding property related to payment



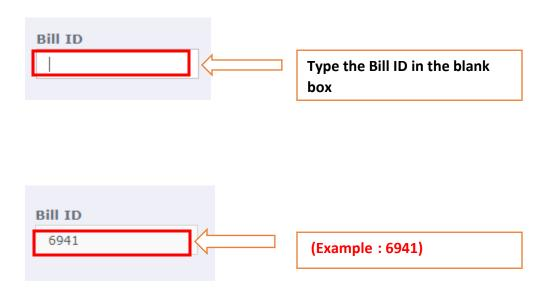
There are three options for finding property related to payment.

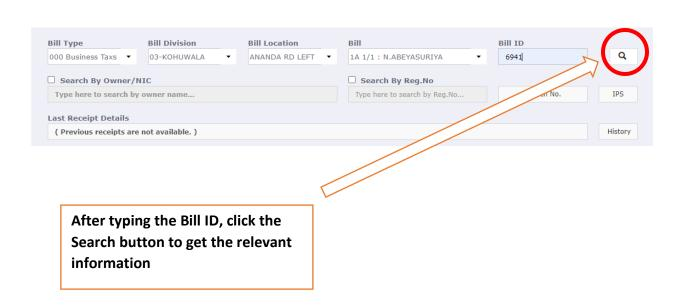
- 01 Bill Type, Bill Division, Bill Location, Bill
- 02 Bill ID
- 03 Search by Owner/NIC
- 04 Search by Registration No

First select the Bill Type, then select the Bill Division, then select the Bill Location and Bill.

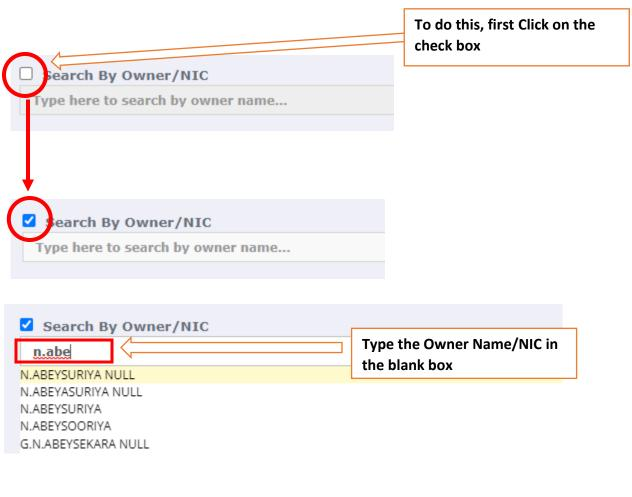


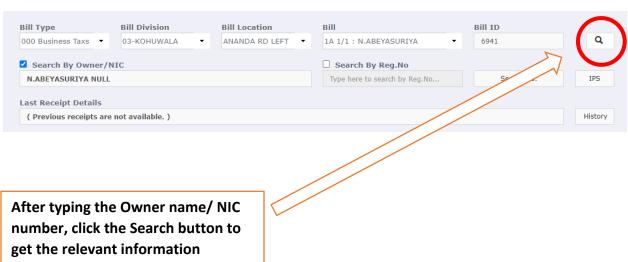
The second method you can use to find the property you want is to use the Bill Id.



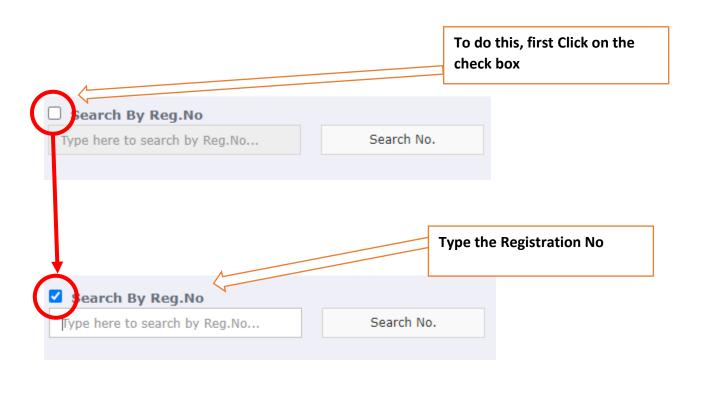


The third method you can use to find the property you want is to use the owner name or NIC number.





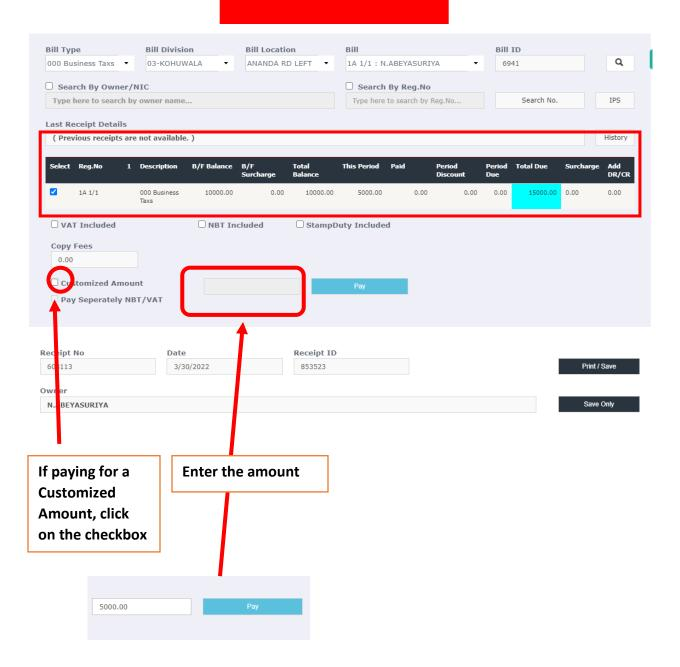
The third method you can use to find the property you want is to use the Registration number.

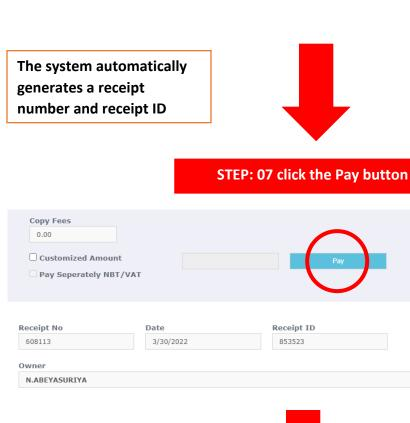


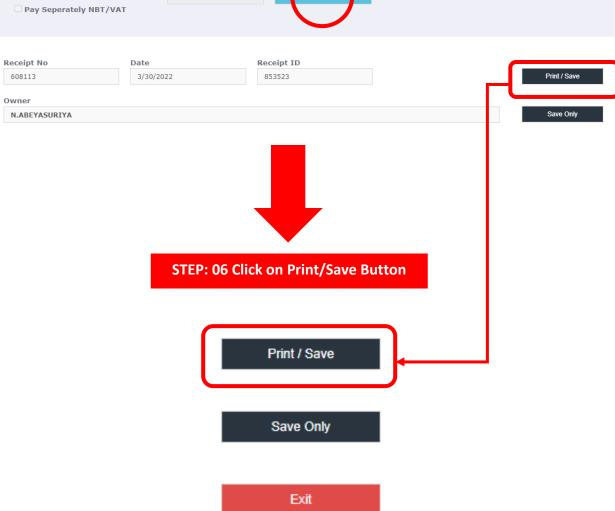




STEP: 06 Monitor information on payments and surcharge







STEP: 08 Issu Bill to Customer.

END

The next is authorized by Shorff